



2.795" W X 3.937" H (3.818" with Flange)

ELLIPSE RECESSED - S3

OVAL PATTERNS

PAL Architectural Lighting presents the new LASSO ELLIPSE RECESSED - S3. Available in three distinct sizes, the ELLIPSE RECESSED - S3 oval pattern fits into drywall, metal pan, concrete, timber and T-Bar grid ceilings.

At only 2.795" in width, the LASSO ELLIPSE RECESSED - S3 is a sleek. compact form that creates a minimal spatial footprint while at the same time creating a striking architectural statement.

	ASSO
--	------

Project Name:

Catalog Number:

SPECIFICATIONS

Housing

Constructed of extruded aluminum and available in three standard elliptical pattern sizes. *See dimensions at left.

Standard flange finish is textured matte white or textured matte black. Custom flange colors are also available.

Lens/Diffusers

(FAL) Frosted acrylic snap-in lens, with magnetic retention location locks.

(PL) Heavy-duty polycarbonate snap-in lens, with magnetic retention location locks. Lens is IK08 rated for impacts.

Gear Tray/LED Module

Removeable gear tray is constructed of solid aluminum, has LED module attached and is designed for quick and simple 'single person' installation or removal.

Color Temperatures/CRI

LED light sources are available for the following Co-ordinated Color Temperatures (CCT): Standard: 3000K, 3500K, 4000K, & 5000K

Tunable White: Variable CCT range from 2700K thru 6500K.

RGBW: (Red, Green, Blue, White) color-changing logic module is rated at 90+ CRI and is available in standard High Output and Medium Output.

Contact factory for available custom outputs.

Color Rendering Index (CRI): Standard: 90

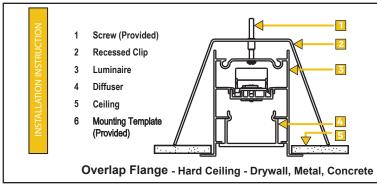
Warranty

10-year limited warranty. No other warranty is expressed or implied. Complete warranty terms can be accessed by visiting: https://pal-lighting.com/company/warranty

Certifications

Fixtures are UL listed for use in 'Dry or Damp Applications'. Fixtures are CE listed for the European market. Fixtures also carry an EMC rating (electromagnetic compatibility).

Mounting



*Link to Installation Instructions











75" X 88" Dimension

43" X 56" Dimension

52" X 78" Dimension





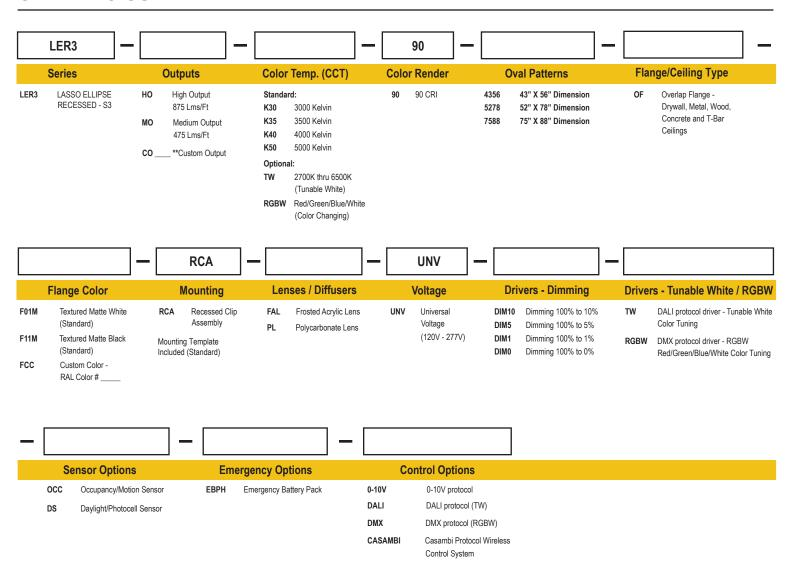




ELLIPSE RECESSED - S3 OVAL PATTERNS



ORDERING GUIDE



Notes:

- 1. All fixtures are factory pre-wired for a single circuit.
- 90+ CRI standard power supply (driver) is UL recognized, and is available with 0-10V dimming capability as well as 120 thru 277 universal voltage.
- Tunable White power supply (driver) is UL recognized, and is compatible with DALI control protocols.
- RGBW power supply (driver) is UL recognized, and is compatible with DMX control protocols.
- LASSO ELLIPSE RECESSED S3 oval fixture patterns are IP20 rated for indoor use only.
- 6. Mounting Template matching the fixture pattern included with fixtures.





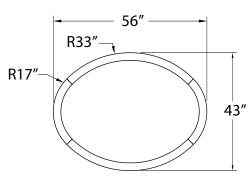


ELLIPSE RECESSED - S3 OVAL PATTERNS

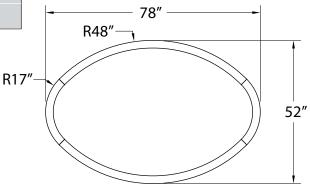
Standard Dimension Options

DATA TABLE

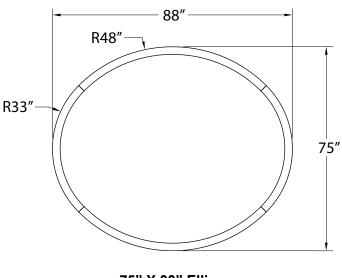
Optic Module LED Engine	Optimized	CRI	90+	
		Lumen Maintenance	82,000 Hours	
Warranty	1 <mark>0 years</mark>			
Dimensions		Profile size: 2.795" W X 3.937" H - Overall Patterns: See dimensions at right.		
Weight		Ellipse 43" X 56" Pattern: 21.4 lbs. / Ellipse 52" X 78" Pattern: 28.2 lbs. / Ellipse 75" X 88" Pattern: 34.2 lbs.		
IP Rating		IP20 (dry indoor application only)		
Compatible cei	ling	Suitable for drywall ceilings, metal pan, concrete, timber & T-Bar Grid ceilings		
Mounting		Gyprock (drywall) clips as standard		



43" X 56" Ellipse



52" X 78" Ellipse



75" X 88" Ellipse